

Archdiocese of Seattle

New Employee Orientation Maintenance, Janitorial and Custodial

Ver. 2-2018



Topics to Cover

- State and Federal Regulations
- Safety and Accident Prevention Program
- Appendix 11 Hazardous Materials Class 4 Asbestos Worker Training
- Hazard Communication SDS and Labeling
- Lockout and Tag out

Your Role in Site Safety

- Importance of your work.
- Eyes and ears on a local level.
- Front line for communications
- Continuing Education



State Regulations RCW and WAC

• RCW (Revised Code of Washington)

• WAC (Washington Administrative Code)

DEPARTMENT OF LABOR AND INDUSTRIES DOSH and WISHA




DOSH and WISHA Regulations

DOSH = Department of Safety and Health



WISHA = Washington State Health and Safety Act



Part of Department of Labor and Industries



FEDERAL REGULATIONS EPA AND OSHA

- EPA Environmental Protection Agency
- OSHA Occupational Safety and Health Administration

In the State of Washington, Compliance with WAC and WISHA rules satisfies OSHA Compliance.



Safety and Accident Prevention Program (Red Binder)

- The program is divided into two sections.
 - First Section Safety and Accident
 Prevention Program for employee safety
 - The second section are the Appendix.
 These are specific to site work place safety, not all sections will appear in your manual

Safety and Health Training

- All Employees
 - Basic orientation
 - Blood-Borne Pathogen
 - Chemical Hazards
 - Ergonomics
 - Fire Extinguisher Safety
 - Lockout Training

Safety and Health Training for Specific Tasks

Employees assigned a specific task or duty

- Asbestos
- Chemical Hazards
- Emergency Washing
- Fall Protection
- First-Aid
- Ladder Safety
- Lifting
- Lockout Training (Advanced)
- Machine Operation
- Welding
- Powered Industrial Trucks Forklifts and Personal Lifts



Appendix A Safety Station First Aid Other Requirements

- First Aid Kits
- First Aid Training
- SDS (Safety Data Sheets) Inventory



Appendix B Hazard Assessment and Personal Protective Equipment (PPE)

- Responsibilities of Safety Program Manager,
 Supervisors and Employees
- Hazard Assessment and PPE selection
- Employee Training
- Cleaning and Maintenance of PPE



Appendix E Working with Volunteers

Volunteer Labor

- Volunteer worker agreement for facilities and construction projects
- E-5 Volunteer Driver Form



Appendix F - Blood Borne Pathogens Exposure Control Plan

- Exposure Control Plan
- New Employee Training
- Annual Fall Safety Training Refresher
- Hepatitis B Vaccination
- PPE

Appendix 1 - Control of Hazardous Energy (Lockout- Tagout)

Control of Hazardous Energy

- -Scope
- Energy Control Program
- Energy Control Procedures
- Employee Training
- Re-training Periodic Reviews

Appendix 4 - 5 Construction and Portable Ladders

- Overview
- Hazards with ladders and stairs
- Reducing risks from falls and/or failure
 - Choose correct ladder
 - ANSI Duty Rating
 - Inspecting for each use
 - Transporting
 - Using Appropriately



Appendix 11 Hazardous Materials

- Asbestos, Lead, Mercury, PCB and Radon
- Lead
 - Lead Based Paints
- Mercury
 - Thermostats and Thermometers
- PCB
 - Lighting Ballasts
- Radon
 - Partial or full basements

Appendix 11 Asbestos - Hazardous Materials

- Archdiocesan Information Packet Purpose and Objectives
- Asbestos Operations & Maintenance Handbook
- Training Class IV Worker

Archdiocese of Seattle

ASBESTOS – CLASS 4 WORKER TRAINING

Topics to Cover

- Properties of asbestos
- Uses of asbestos
- Health hazards of asbestos
- Activities resulting in potential asbestos exposure – ACBM Locations on Site
- Asbestos regulations
- Where to get more information

Asbestos Exposure - General Overview

1.3 million workers are exposed in the U.S. – primarily in the construction industry.

Asbestos removal and building renovation & demolition have the greatest exposures.





Exposure in general industry:

- manufacture of asbestos products
- automotive brake and clutch repair
- housekeeping and custodial work

Properties of Asbestos



Asbestos ore



Asbestos fibers

- Naturally occurring fibrous minerals
- Good tensile strength
- Flexible
- Heat resistant
- Electrical resistance
- Good insulation
- Chemical resistant


Because of these unique properties, asbestos was used extensively in variety of products.

Types of Asbestos

Most commonly used:

Chrysotile - "White asbestos"

- Amosite "Brown asbestos"
- Crocidolite "Blue asbestos"



Asbestos fibers, high magnification



"Blue Asbestos" - Tremolite

(sometimes found in vermiculite)

Actinolite


Anthophyllite

Vermiculite – some products contained asbestos





Vermiculite insulation in attics





Asbestos insulated pipe



Uses of Asbestos

Asbestos has been used for centuries, but greatly increased during and after World War II in ship insulation and the following:

- Pipe insulation
- Surfacing insulating materials
- Reinforcement of materials
- Fireproofing
- Acoustic and decorative plaster
- Textiles

Use has greatly declined since the late 1970's

Asbestos insulated boiler

Examples of Uses of Asbestos



Sprayed-on fireproofing material

These products may be found in homes and buildings constructed before 1981.




Sheet vinyl containing asbestos



Vinyl asbestos flooring

Damaged asbestos pipe insulation





This damaged pipe insulation is a health hazard to persons working around it, handling it or removing it. Asbestos fibers are visible on the torn edges.

Asbestos Mill Board



Asbestos millboard was used in the construction of walls and ceilings, especially around furnaces and wood-burning stoves, where insulation and fire protection was required. Most varieties of asbestos millboard typically contained between 80% and 85% asbestos.

Asbestos in gaskets and fabric



Asbestos fabric in HVAC system



Asbestos gaskets- may be round, flat or impregnated with waterproof sealant



Damaged asbestos gasket

Asbestos Roofing Material — used from 1920's to 1970's







Asbestos Ceiling Tile - used until about 1980





Tile close-up

Usually white and in 1' by 1' or 2' by 4' sizes

Asbestos shingles and siding





Removal done correctly



Found in older houses – not to be confused with newer asbestos-free cement siding. There is little hazard unless disturbed. The top right hand picture shows a siding replacement job with broken green asbestos shingles which would have released dust and fibers into the air if done incorrectly.

Asbestos "Popcorn" Ceiling Material

Popcorn ceilings (also known as acoustic ceilings) were popular in many homes built from the late 1950s through the early 80s.



damaged ceiling material




Uncontrolled popcorn ceiling removal job


Not all popcorn ceiling material contained asbestos, but some did. Many types were more easily dislodged than others.



Asbestos in joint compound and plaster Some joint compound contained up to 5% asbestos



Joint compound



Plaster with asbestos

Some Asbestos-Containing

Materials*

- Cement Pipes
- Cement Wallboard
- Cement Siding
- Asphalt Floor Tile
- Vinyl Floor Tile
- Vinyl Sheet Flooring
- Flooring Backing
- Construction Mastics (floor tile, carpet, ceiling tile, etc.)
- Acoustical Plaster
- Decorative Plaster
- Textured Paints/Coatings
- Ceiling Tiles and Lay-in Panels

- Spray-Applied Insulation
- Blown-in Insulation
- Fireproofing Materials
- Taping Compounds (thermal)
- Packing Materials (for wall/floor penetrations)
- High Temperature Gaskets
- Laboratory Hoods/Table Tops
- Laboratory Gloves
- Fire Blankets
- Fire Curtains

(This list does not include every product/material that may contain asbestos. It is intended as a general guide to show which types of materials may contain asbestos.)

Some Asbestos-Containing Materials

- Elevator Equipment Panels
- Elevator Brake Shoes
- HVAC Duct Insulation
- Boiler Insulation
- Breaching Insulation
- Ductwork Flexible Fabric Connections
- Cooling Towers
- Pipe Insulation (corrugated aircell, block, etc.)
- Heating and Electrical Ducts
- Electrical Panel Partitions
- Electrical Cloth
- Electric Wiring Insulation

- (Continued) • Chalkboards
 - Roofing Shingles
 - Roofing Felt
 - Base Flashing
 - Thermal Paper Products
 - Fire Doors
 - Caulking/Putties
 - Adhesives
 - Wallboard
 - Joint Compounds
 - Vinyl Wall Coverings
 - Spackling Compounds

Some Terms: "ACM" and "PACM"

Asbestos Containing Material

Any material containing more than 1% asbestos by weight.

Presumed Asbestos Containing Material

Installed prior to 1981 - Surfacing materials - Thermal System Insulation - Flooring

Must be handled <u>as ACM</u> unless proved otherwise

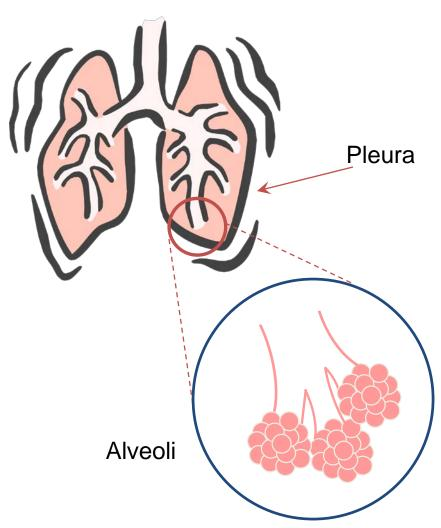
Many uses of asbestos have been banned under EPA and Consumer Product Safety Commission regulations. However, some materials where asbestos fibers are generally well bound in the materials were not banned.

Previously installed products still pose a hazard to workers. Asbestos fibers can be released during repair work, demolition, and renovation of older buildings and structures containing ACM.

Asbestos is an Inhalation Hazard

Airborne asbestos fibers inhaled deep into the lung can cause damage.

- Tiny breathable asbestos fibers are deposited in the alveoli, the ending small air sacs in the lungs.
- The body's defense mechanisms cannot break down the fibers.
- Asbestos fibers cause damage to the lungs.
- The fibers may also travel to the pleura, the membrane lining the outside of the lungs.



Asbestos-related Diseases

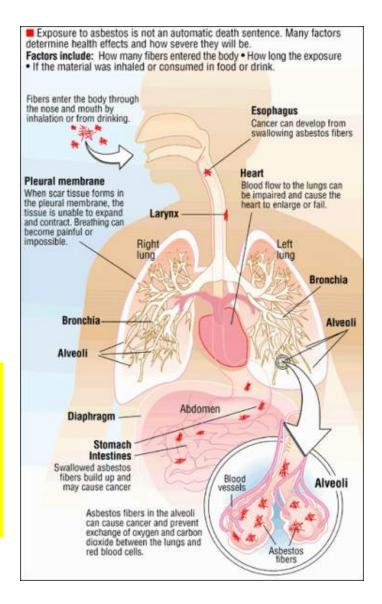
Asbestosis

Mesothelioma

Lung Cancer

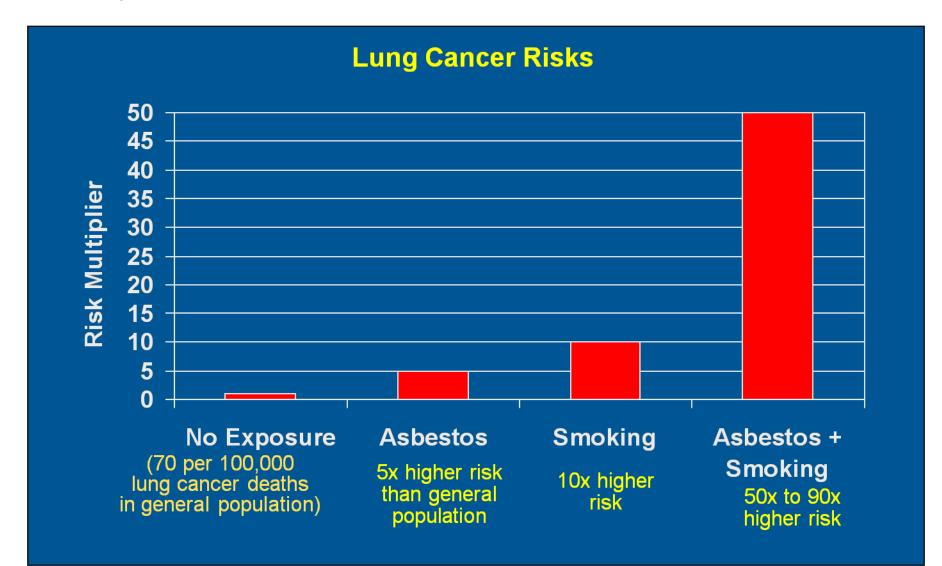
Other cancers

- Usually symptoms take 15 to 30 years or more to develop.
- Health effects from asbestos exposure may continue to progress even after exposure is stopped.



Lung Cancer

Lung cancer causes the largest number of deaths from asbestos exposure. The risk greatly increases in workers who smoke.

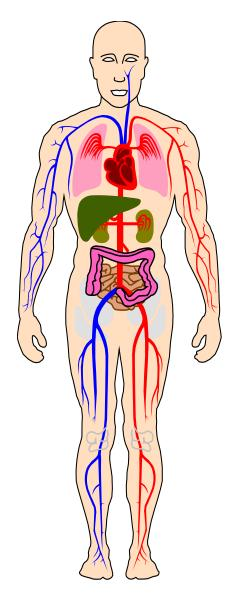


Other Cancers

Evidence suggests that ingesting asbestos can also cause cancers in the:

- esophagus
- larynx
- oral cavity
- stomach
- colon
- kidney

Fibers can enter the mouth and be swallowed. Poor hygiene, leaving food/drinks out in contaminated areas, and carelessness can result in the ingestion of asbestos.



Asbestos-related diseases



The potential for asbestos related disease depends on:

- Amount of fibers inhaled
- Length of exposure
- Whether exposed worker smokes
- Age because of delayed effects

Don't smoke! An asbestos worker is at much greater risk of developing lung cancer if he/she smokes.

How do asbestos fibers get in the air? Physical disturbance of asbestos-containing materials can suspend fibers in the air.

Asbestos is most hazardous when it is "FRIABLE".

- Friable: can be easily crumbled or crushed by hand, releasing fibers into the air
- Very small fibers stay in the air for long periods
- Damaged or deteriorated ACM increases friability




Photo of friable asbestos

Non-friable ACM (floor and ceiling tiles, house siding, fire doors, etc.) won't release fibers unless disturbed or damaged in some way.

Evaluating Asbestos Hazards

Type of Material

- What is the asbestos content (greater than 1%)?
- Is it friable or non-friable?
- What is the location is it isolated or accessible to workers?



Evaluating Asbestos Hazards

Condition of Material

- Is it intact with no damage?
- Is it in poor condition damaged,
 disturbed or no longer intact?



Evaluating Asbestos Hazards

<u>Activity</u>

- Are employees working in the area where asbestos is found?
- Will the material be cut, sawed, grinded, sanded drilled, broken, removed, replaced or otherwise disturbed?



General asbestos safety and health requirements

If workers will be exposed to asbestos on the job, employers must take measures to minimize their exposure by:

- doing exposure evaluation, air monitoring and record keeping
- providing training on the hazard of asbestos
- providing a medical surveillance program and keeping exposure records
- developing an Exposure Control Program

Class IV Worker Training

- Information about
 - Various uses and forms
 - Health effects associated with exposure
 - Locations of ACBM
 - Recognizing the 3 d's damage, deterioration, and delamination
 - Name & telephone # of who to contact

```
40 CFR 763.92(a)(2)
WAC 296- 62-07722
```

Class IV Worker Training

- How Often?
 - MUST BE DONE ANNUALLY! Archdiocese Annual Fall Safety Training.
 - Prior to or at the time of initial assignment, unless the employee has received equivalent training within the previous twelve months, and at least annually thereafter.
 - WAC 296-62-07722

Class I, II and III Work

- You are not doing
- The following describes what an asbestos abatement contractor must do
- You are being told this so you know what to see to confirm it is being done right

Asbestos Limits in the Air



Air monitoring equipment on a worker

<u>Asbestos Permissible</u> <u>Exposure Limits (PEL)</u>

- 0.1 fibers per cubic centimeter of air (0.1 f/cc)
 8-hour time weighted average
- 1.0 f/cc 30-minute short-term exposure limit

Asbestos in the air at these levels would be invisible to the naked eye.



Exposure Evaluation & Monitoring

- You must conduct periodic air monitoring of workers when:
 - levels in the air are likely to be at or above the PEL
 - conducting an "asbestos project"*
 - There are change in process, controls, work practices or workers
- Notify affected employees of results of air monitoring results.
- Maintain exposure monitoring records for duration of employment + 30 years.



* "asbestos project" means work on any building, ship, or other facility that releases or is likely to release asbestos fibers into the air.

Exposure Control

Asbestos exposure must be controlled by one or more of the following engineering and work practices:

Local exhaust ventilation with HEPA filter system HEPA-filtered vacuums

- Enclosure or isolation
- Wet methods of handling
- Prompt disposal
- Regular housekeeping

HEPA filter = high efficiency particulate air filter



More Exposure Control Requirements

(depending on the type of asbestos abatement work done)



Decontamination shower

Worker training

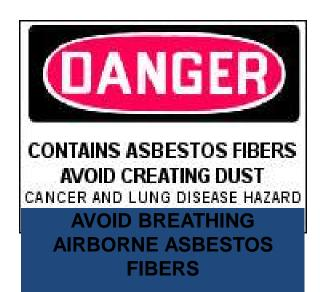
- Provide initially and annually
- Cover hazards, work practices, & safety procedures
- Program elements of Rule


Worker protection

- PPE: respirator, gloves, head and foot protection, coveralls
- Hygiene facilities: decontamination, change room

Communication of Hazards

- Warning Signs
 - for regulated areas
 - visible before entering
- Warning Labels
 - attached to all products and their containers







Entrance to regulated area

Building/Facility Owner Responsibilities

- Determine presence, location, and quantity of asbestos containing material.
- Inform employers, employees, and others who may be impacted.
- Have a "Good Faith" inspection done before starting any bidding or construction/maintenance work.
- Permit only certified individuals to perform work that may release asbestos fibers into the air.
- Submit "Notice of Asbestos Abatement Project" to L & I when project involves 48 sq. ft. or 10 linear feet of pipe.

"Good Faith" Inspection/Survey

- Required for <u>all</u> construction and maintenance in buildings that may contain asbestos:
 - Must be done by an EPA-accredited AHERA building inspector
 - -documented written report
 - –not required if assumed and treated as asbestos
- Possible fines of \$250/day if not done or poorly done
- * Both building owner and contractor can be cited!



Construction/Maintenance Activities

To avoid a situation illustrated in the photo below, the regulations cover any construction or maintenance activity releasing or likely to release asbestos fibers into the air including:

renovation remodeling



Loose asbestos debris from demolition project

demolition asbestos removal and disposal

Covers work done in:

- buildings
- structures
- mechanical piping equipment and systems
- ➤ ships
- other facilities

Construction/Maintenance Activities

Asbestos training certification of workers is required when asbestos levels in the air are above the PELs

Required for removal or encapsulation of any materials containing 1% asbestos or more.

Covers contractors, supervisors, workers depending on type/size of work.

Additional training may be required depending on type/size of work.



Asbestos abatement area contained and enclosed

Custodial/Light maintenance work

Housekeeping and building maintenance activities may expose workers to asbestos fibers if ACM/PACM is disturbed.

Activities of concern:

- sweeping
- vacuuming
- cleaning
- changing lights



Asbestos debris on floor




Damaged asbestos pipe insulation

Materials of concern:

- vinyl asbestos tile
- popcorn ceiling
- exposed piping
- exposed fireproofing

Custodial/Light maintenance work

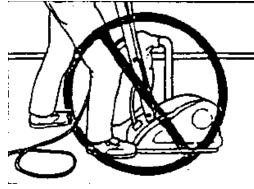


Disturb ACM when replacing light bulbs, etc.

DO NOT:



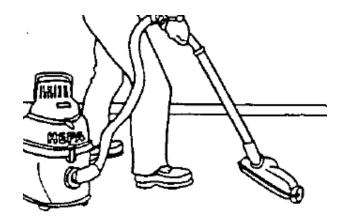
Pin or hang pictures, plants, or objects on walls or from ceilings covered with asbestos materials



Sand asbestos floor tiles or backing material

Dry dust or sweep surfaces, ceilings, walls, or floors

Custodial/Light maintenance work




DO:



Dust with a damp cloth

Use only a HEPA-filtered vacuum to clean up asbestos debris



Specific requirements for other work

Automotive brake and clutch inspection, disassembly, repair, and assembly operations



Roofing, flooring, siding and gaskets









Custodial/Light maintenance

Employees who perform housekeeping activities during and after construction activities must follow asbestos construction work requirements


Environmental Regulations (EPA)

• AHERA (Asbestos Hazard Emergency Response Act)

 NESHAPS (National Emission Standards for Hazardous Air Pollutants)

State environmental agencies:

- Washington State Department of Ecology
- Local Air Pollution Authorities (SCAPCA)
- Washington State Department of Health, County Health Departments



Asbestos Review

- Properties of asbestos
- Uses of asbestos
- Health hazards of asbestos
- Activities resulting in potential asbestos exposure
- Asbestos regulations
- Where to get more information and help

Who to Contact?

- Archdiocese Office of Property and Construction Services:
- Ed Foster Director
- Robin Marshall Training Coordinator
- 206-382-4851